

ROOM TEMPERATURE ORGANOPHOSPHATE DETECTION BY THERMALLY OXIDIZED METAL OXIDE THIN FILMS

Surya Prakash Ghosh, Saswat Pattnaik, Kailash Chandra Das, Nilakantha Tripathy, Diana Pradhan, Gouranga Bose, Jyoti Prakash Kar

Department of Physics and Astronomy, National Institute of Technology Rourkela

ABSTRACT

In the present age, pesticides are used broadly in the unindustrialized sector in order to certify the safety of crops from pests and insects. This work mainly emphases on the evolution and chemical sensing nature of CuO thin films for organophosphate recognition. Cu films were deposited on p-type Si substrate $[1-10 \Omega \text{ cm} (100)]$ using RF sputtering at 50 W power and 4×10⁻³ mbar pressure. Oxidation of the films was carried out in air atmosphere at a temperature range from 200 °C to 800 °C. The structural research were carried out by X-ray diffraction (XRD) technique. At a lower temperature of 200 ° combine phase of CuO and Cu₂O was observed. The FESEM images have shown a even grainy surface pattern at the oxidation temperature of 600 °C without any presence of crashes. In order to study the sensing properties, current-voltage measurements were carried out in an secluded sensing chamber at room temperature. A substantial upsurge in current was observed for the oxidized films in presence of organophosphate pesticide.

ADVANTAGE OF COPPER OXIDE THIN FILM

> Copper oxide is one of the potential

candidate among different metal oxides, and has drawn significant

interest as a sensor material due to its

diverse properties as an antioxidant

> Cu is available in abundance and the

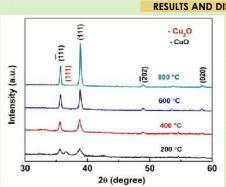
and catalyst.



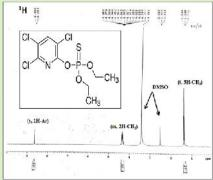
> Organophosphate (OPs) based pesticides have adverse effect on human health, food chain as well as on the ecosystem.

R10-P-OR3 R2O

- > OPs are highly toxic even at very low concentration and irretrievably inhibit the working of acetylcholinesterase (AChE), an important enzyme in human body.
- > There is a necessity for faster, simple and lowcost method for real-time detection of OPs for its controlled utilization




X-ray diffraction patterns of thermally oxidized Cu films in air ambient at various temperatures



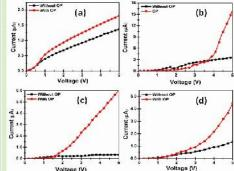
Chemical structure and ¹H NMR spectra of Chlorpyrifos (Organophosphate)

(a) 200 °C, (b) 400 °C, (c) 600 °C and (d) 800 °C

- >XRD pattern shows a mixed phase of CuO and Cu₂O for oxidation temperature of 200 °C.
- FESEM micrographs have shown a uniform granular surface pattern for the oxidation temperature of 600 °C without any appearance of cracks.
- >A considerable increase in current was observed for all the oxidized films in presence of OP pesticide, which is attributed to the superior number of free electrons present in CuO.
- >Three prominent peaks were observed in ¹H NMR spectra, for two peaks due to the ethoxy carbons and one broad resonance intensity in the aromatic region.



FESEM micrographs of thermally oxidized Cu films in air ambient at (a) 200 $^\circ\text{C},$ (b) 400 $^\circ\text{C},$ (c) 600 °C and (d) 800 °C



I-V characteristics of copper oxide films in presence (red) and absence (black) of organophosphate for EXPERIMENTAL AND GROWTH PARAMETERS



nbar		
m		
min		
erature		
Thermal Oxidation of Sputtered Cu Films		
200 °C, 400 °C, 600 °C		
°C		
nin		
)		

CONCLUSION

For higher oxidation temperature, the peak corresponding to Cu₂O disappeared and pure CuO phase attributed to the monoclinic structure of CuO was obtained.

- I-V study shows better sensing property for the film oxidized at 600 °C which indicates that low cost OP sensors can be fabricated by using CuO thin film.
- It would be useful as an alternative to enzyme-based inhibition sensors as well as a promising system for environmental monitoring.

ACKNOWLEDGEMENTS

This work was supported by the Department of Science and Technology (DST), India sponsored Indo-Korea project (INT/Korea/P-16/2013). This research was also supported by the International Research & Development Program of the National Research Foundation of Korea (NRF) funded by the Ministry of Science, ICT & Future Planning (Grant number: 2012K1A3A1A19038371)

REFERENCES

- 1. Huo et al. Sensors and Actuators B: Chemical 199 (2014): 410-17.
- 2. Lee et al. Environmental Health Perspectives 110 (2002): 1175-184
- Narakathu et al. Sensors and Actuators B: Chemical 158 (2011): 69-74.
- Nieuwenhuizen et al. International Journal of Environmental Analytical Chemistry 29 (1987): 105-18.
- 5. Reddy et al. Applied Surface Science 253 (2007): 5287-292.

